

X707/76/02

Biology Section 1 — Questions

TUESDAY, 23 MAY 9:00 AM – 11:30 AM

Instructions for the completion of Section 1 are given on *Page 02* of your question and answer booklet X707/76/01.

Record your answers on the answer grid on Page 03 of your question and answer booklet.

Before leaving the examination room you must give your question and answer booklet to the Invigilator; if you do not, you may lose all the marks for this paper.

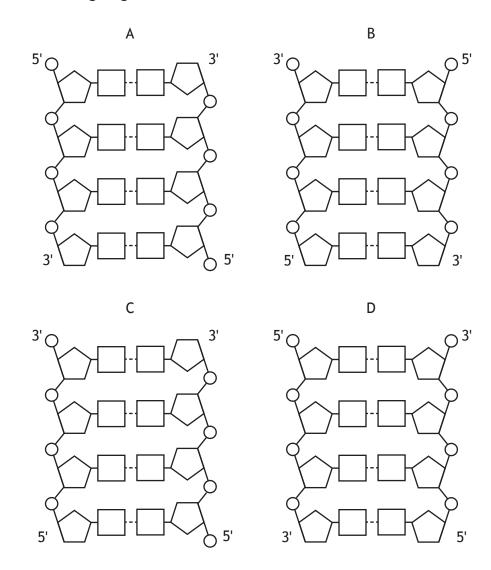




SECTION 1 — 20 marks

Attempt ALL questions

1. Which of the following diagrams shows the correct structure of DNA?



2. A section of double stranded DNA was found to have 60 guanine bases and 30 adenine bases.

What is the total number of deoxyribose sugars in this section?

- A 30
- B 90
- C 180
- D 270

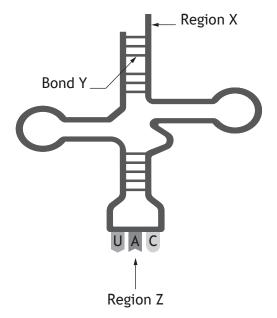
3.	The cell	following terms describe different structures into which DNA can be organised within s.
	1	Linear chromosome
	2	Circular chromosome
	3	Circular plasmid

Which of these terms describe how DNA is organised within photosynthetic plant cells?



- B 2 only
- C 1 and 2 only
- D 2 and 3 only
- **4.** Which of the following molecules are required in the replication of the lagging strand of a DNA molecule?
 - A DNA polymerase and ligase only
 - B DNA polymerase and primers only
 - C Ligase and primers only
 - D DNA polymerase, ligase and primers

5. The diagram shows a molecule of tRNA.

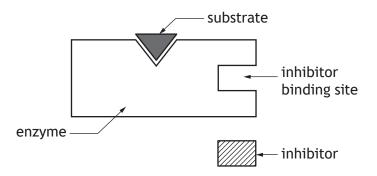


Which row in the table identifies Region X, Bond Y and Region Z?

	Region X	Bond Y	Region Z
Α	amino acid attachment site	hydrogen	anticodon
В	anticodon	hydrogen	amino acid attachment site
С	amino acid attachment site	peptide	anticodon
D	anticodon	peptide	amino acid attachment site

- 6. New species have evolved when two populations have become
 - A isolated by a behavioural barrier
 - B unable to interbreed to produce fertile offspring
 - C very different due to directional selection
 - D very different due to disruptive selection.

7. The diagram shows an enzyme, its substrate and a substance which inhibits it.



The following statements describe some features of enzyme inhibition.

- 1 The inhibitor binds to the active site.
- 2 The effect of the inhibitor is reduced by increasing the substrate concentration.
- 3 The inhibitor is non-competitive.

Which of these statements apply to the inhibitor shown in the diagram?

- A 1 only
- B 3 only
- C 1 and 2 only
- D 2 and 3 only

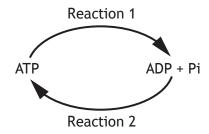
8. An investigation was carried out to determine the effect of lead ion concentration on the activity of the enzyme amylase.

The results are shown in the table.

Lead ion concentration (mol l ⁻¹)	Amylase activity (% of control)
0·0 (control)	100
0.1	84
0.2	23
0.3	11
0.4	2
0.5	0

A conclusion that can be drawn from these results is that inhibition was

- A highest at high lead ion concentrations
- B highest at low lead ion concentrations
- C lowest at lead ion concentration 0.5 mol l⁻¹
- D highest at lead ion concentration $0.1 \text{ mol } l^{-1}$.
- **9.** ATP is recycled to transfer energy within cells. The diagram shows two reactions involving ATP.

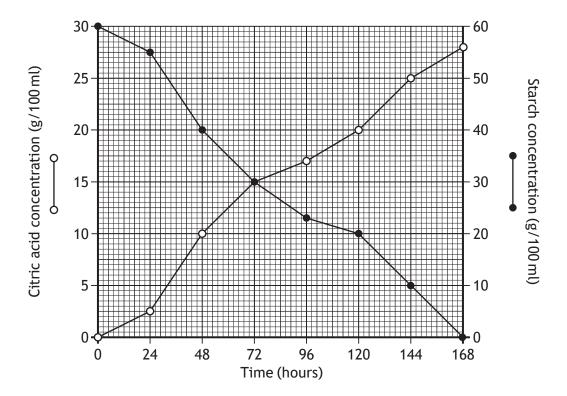


Which row in the table describes Reaction 1 and Reaction 2?

	Reaction 1	Reaction 2
Α	catabolic and energy released	anabolic and energy required
В	anabolic and energy released	catabolic and energy required
С	catabolic and energy required	anabolic and energy released
D	anabolic and energy required	catabolic and energy released

10. The fungus *Aspergillus niger* is grown in large fermenters to produce citric acid using starch as a substrate.

The graph shows the changes in the citric acid and starch concentrations in a fermenter over 168 hours.



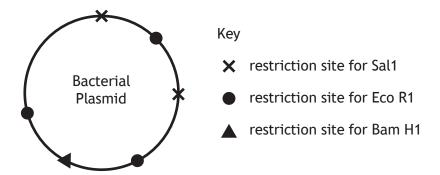
The citric acid concentration equals the starch concentration at

- A 0 hours
- B 48 hours
- C 72 hours
- D 120 hours.

- 11. The following list describes changes which take place during temperature regulation in mammals.
 - 1 Vasodilation
 - 2 Vasoconstriction
 - 3 Contraction of hair erector muscles
 - 4 Relaxation of hair erector muscles

Which of these changes takes place in response to a decrease in body temperature?

- A 1 and 3 only
- B 1 and 4 only
- C 2 and 3 only
- D 2 and 4 only
- **12.** The diagram shows a bacterial plasmid with restriction sites for three different restriction endonucleases, Sal1, Eco R1 and Bam H1.



Which row in the table identifies the number of fragments produced if the plasmid was cut with the combinations of restriction endonucleases shown?

	Combination				
Sal1 and Bam H1 Sal1 and Eco R1					
Α	3	4			
В	3	5			
С	4	4			
D	4	5			

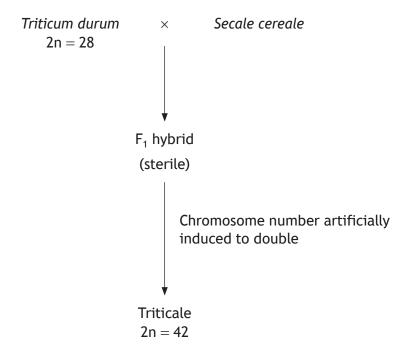
- 13. Inbreeding depression is a result of
 - A an increase in heterozygotes
 - B a genetically variable population
 - C crossbreeding for improved characteristics
 - D an accumulation of recessive deleterious alleles.
- 14. Livestock production generates less food per unit area of land than crop production because
 - A energy is gained between trophic levels of the food chain
 - B livestock production degrades natural resources
 - C energy is lost between trophic levels of the food chain
 - D it is easier to grow crops than raise livestock in difficult habitats.
- **15.** The table shows optimum, maximum and minimum temperatures for the growth of some crop plants.

	Temperature (°C)			
Crop	Optimum	Maximum	Minimum	
Maize	22–26	32–34	20–22	
Wheat	20–25	36–38	5–7	
Rice	30–33	37–40	18–22	
Potato	15–20	28–34	12–14	
Soyabean	25–28	37–40	10–14	

Which of the following predictions is supported by the evidence in the table?

- A Maize will grow at lower temperatures than soyabean.
- B Rice will grow at higher temperatures than soyabean.
- C Rice will grow in a narrower range of temperatures than maize.
- D Wheat will grow in a wider range of temperatures than potato.

16. Triticale is a hybrid cereal species which was produced by crossing *Triticum durum* (a species of wheat) with *Secale cereale* (a species of rye) as shown in the diagram.



What was the diploid (2n) number of chromosomes in Secale cereale?

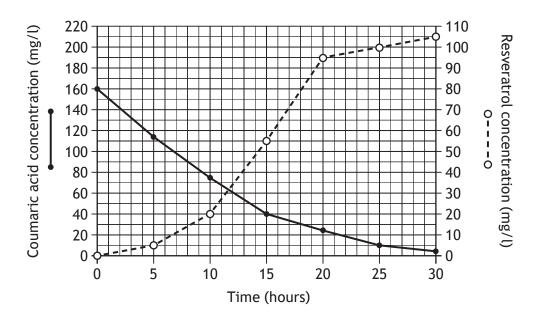
- A 7
- B 14
- C 21
- D 28
- 17. The following statements describe symbiotic relationships between organisms.
 - 1 Mistletoe plants absorb nutrients from apple trees on which they grow.
 - 2 Egyptian Plover birds clean the teeth of Nile crocodiles and feed on the debris they remove.
 - 3 Tapeworms live in the small intestine of pigs and absorb some of their nutrients.

Which of these relationships can be described as parasitic?

- A 2 only
- B 3 only
- C 1 and 2 only
- D 1 and 3 only

18. Resveratrol is a substance which may reduce the risk of heart disease. Using recombinant DNA technology, *E. coli* bacteria have been modified so that they now produce resveratrol when grown in a medium containing coumaric acid.

The graph shows concentrations of resveratrol and coumaric acid in the medium over a 30 hour period.



The simplest whole number ratio of the concentration of resveratrol to coumaric acid after 25 hours is

- A 1:2
- B 1:40
- C 10:1
- D 20:1.
- **19.** Which row in the table identifies how the bottleneck effect and habitat corridors may change genetic diversity of a population?

	Change in genetic diversity				
Bottleneck effect Habitat corrid					
Α	decrease	decrease			
В	decrease	increase			
С	increase	decrease			
D	increase	increase			

20. Some species of social insect are of economic importance to humans by providing ecosystem services.

Which of the following are examples of ecosystem services?

- 1 Braconid wasps parasitising hornworms which are a pest of tomatoes.
- 2 Bumblebees pollinating an orchard of apple trees.
- 3 Worker termites caring for the queen and her offspring.
- A 1 and 2 only
- B 1 and 3 only
- C 2 and 3 only
- D 1, 2 and 3

[END OF SECTION 1. NOW ATTEMPT THE QUESTIONS IN SECTION 2 OF YOUR QUESTION AND ANSWER BOOKLET.]

	FOR OFFICIAL USE		
_			
	National		
	Qualifications		Mark
	2017		

X707/76/01

Section 1 — Answer Grid and Section 2

TUESDAY, 23 MAY 9:00 AM – 11:30 AM



Fill in these boxes and read what is printed below.							
Full name of centre				Town			
Forename(s) Surname						 Number	of seat
Date of birth							
Day	Month	Year	Scottish ca	ndidate ni	umber		

Total marks — 100

SECTION 1 — 20 marks

Attempt ALL questions.

Instructions for the completion of Section 1 are given on Page 02.

SECTION 2 — 80 marks

Attempt ALL questions.

Questions 10 and 15 contain a choice.

Write your answers clearly in the spaces provided in this booklet. Additional space for answers and rough work is provided at the end of this booklet. If you use this space you must clearly identify the question number you are attempting. Any rough work must be written in this booklet. You should score through your rough work when you have written your final copy.

Use **blue** or **black** ink.

Before leaving the examination room you must give this booklet to the Invigilator; if you do not, you may lose all the marks for this paper.





The questions for Section 1 are contained in the question paper X707/76/02.

Read these and record your answers on the answer grid on *Page 03* opposite.

Use blue or black ink. Do NOT use gel pens or pencil.


- 1. The answer to each question is **either** A, B, C or D. Decide what your answer is, then fill in the appropriate bubble (see sample question below).
- 2. There is **only one correct** answer to each question.
- 3. Any rough working should be done on the additional space for answers and rough work at the end of this booklet.

Sample Question

The thigh bone is called the


- A humerus
- B femur
- C tibia
- D fibula.

The correct answer is **B** — femur. The answer **B** bubble has been clearly filled in (see below).



Changing an answer

If you decide to change your answer, cancel your first answer by putting a cross through it (see below) and fill in the answer you want. The answer below has been changed to **D**.



If you then decide to change back to an answer you have already scored out, put a tick (\checkmark) to the right of the answer you want, as shown below:





	Α	В	С	D
1	0	0	0	0
2	0	0	0	0
3	0	0	0	0
4	0	0	0	0
5	0	0	0	0
6	0	0	0	0
7	0	0	0	0
8	0	0	0	0
9	0	0	0	0
10	0	0	0	0
11	0	0	0	0
12	0	0	0	0
13	0	0	0	0
14	0	0	0	0
15	0	0	0	0
16	0	0	0	0
17	0	0	0	0
18	0	0	0	0
19	0	0	0	0
20				

[BLANK PAGE]

DO NOT WRITE ON THIS PAGE



Page 04

[Turn over for next question

DO NOT WRITE ON THIS PAGE

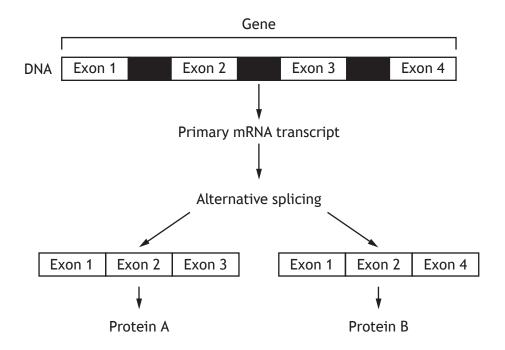


Page 05

1

SECTION 2 — 80 marks Attempt ALL questions Note that Questions 10 and 15 contain a choice

1. The diagram illustrates steps in the transcription and translation of a gene.



- (a) Name the regions always removed from a primary mRNA transcript.
- (b) Insert numbers in the boxes below to show the three exons in the gene shown above which could be translated to produce a protein which is different from proteins A and B.

Exon ____ Exon ___ Exon ____

1. (continued)

(c)	c) Single gene mutations can occur which may affect the structure proteins produced.			
	(i)	Describe the effect of a nonsense mutation on Protein A and give a reason for your answer.	2	
		Description		
		Reason		
	(ii)	A deletion mutation occurred in Exon 2.		
		Explain why this would have a major effect on the structure of proteins A and B.	1	

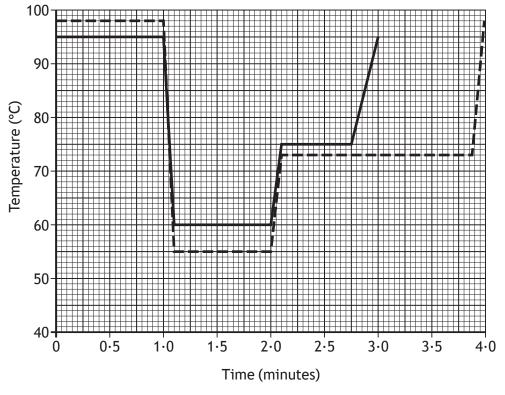


Page 07

2. Two heat-tolerant DNA polymerases used in polymerase chain reactions (PCR) are *Taq* and *Pfu*.

Pfu has "proof reading" activity. It checks that the correct nucleotides are inserted during replication of a target sequence and then corrects any errors.

The graph shows the temperatures during a single PCR cycle required to amplify a target sequence using *Taq* and *Pfu*.



Key: — Taq polymerase

——— Pfu polymerase

(a) (i) Calculate the time taken for 16 copies of the target sequence to be made from one DNA fragment using *Taq* polymerase.Space for calculation

_____ minutes

1



MARKS	DO NOT WRITE IN
	THIS
	MADGINI

2.	(a)	(continued)		٨
		(ii) Identify the time period during which primers bind to the original DNA fragment.	1	
		from to minutes.		
	(b)	A scientist was planning to amplify DNA using PCR.		
		State which DNA polymerase should be used and describe the advantage of using this polymerase.	1	
		DNA polymerase		
		Advantage		
	(c)	Explain the importance of using heat-tolerant DNA polymerases in PCR.	1	

Page 09

The herbicide glyphosate is used to control the annual weed charlock (Sinapis arvensis) in cereal fields.

An investigation was carried out into the effect of glyphosate on the development of glyphosate resistance in charlock plants in a cereal plot.

The charlock plants were treated with glyphosate from 2009 to 2016 and the percentage of glyphosate resistant plants in the plot was recorded every year.

The results are shown in the table.

Year	Charlock plants resistant to glyphosate (%)
2009	10
2010	18
2011	32
2012	42
2013	53
2014	58
2015	66
2016	66

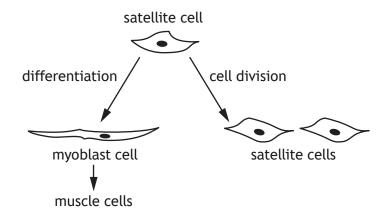
Explain how natural selection resulted in the change in glyphosate
resistance.
Another investigation was carried out into the development of antibiotic resistance in bacteria. It was observed to be more rapid than the development of glyphosate resistance in charlock.
Explain this observation in terms of gene transfer.



Page 10

4. (a) Human muscles contain satellite cells within the muscle tissue.

The diagram illustrates the division and differentiation of satellite cells.



(i)	Using information from the diagram explain why satellite cells are
	an example of tissue (adult) and not embryonic stem cells.

1

(ii)	State one benefit to the human body of satellite cells differentiating
	into myoblast cells.

1

(iii) Satellite cells could be used to treat muscle diseases
--

Give **one** ethical reason for using satellite cells instead of embryonic stem cells in order to treat such diseases.

1

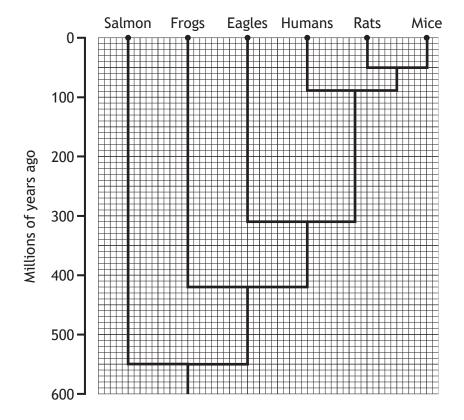
(b)	Give one	example	of how	stem	cells	are	used	as	model	cells	in	medic	al
	research.												

1



Page 11

5. (a) The phylogenetic tree illustrates the evolutionary relatedness of six groups of animals.



(i) Using information from the phylogenetic tree state when the last common ancestor of salmon and frogs lived.

_____ million years ago

(ii) Calculate how many million years separate the divergence of eagles and humans from the divergence of rats and mice.1Space for calculation

_____ million years

(iii) Rats are more closely related to humans than they are to frogs.

Use evidence from the phylogenetic tree to justify this statement.

1

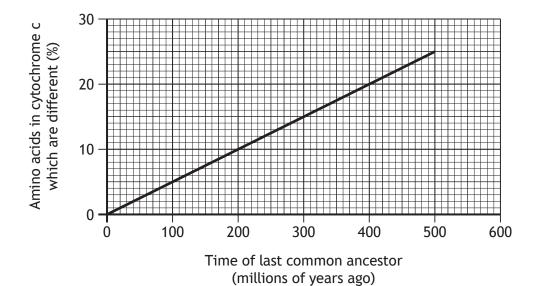
1

1

1

5. (continued)

(b) The graph shows a molecular clock which compares the amino acid sequence of the protein cytochrome c between a range of species.



(i) Cytochrome c is a protein containing 112 amino acids.

Calculate the number of amino acids in cytochrome c that are different between two species whose last common ancestor lived 500 million years ago.

Space for calculation

(ii) Predict the percentage of amino acids in cytochrome c which would be different between two species who shared a common ancestor 550 million years ago.

_____%

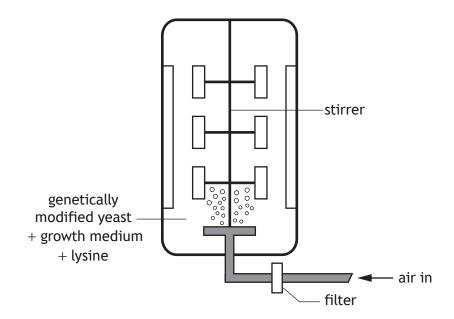
(c) Using information from the **phylogenetic tree and the graph**, state the percentage of amino acids in cytochrome c that are different between rats and frogs.

0/



1

6. The diagram shows genetically modified yeast growing in a fermenter in a medium to which the amino acid lysine has been added.



- (a) (i) Name the process for which the yeast cells need the amino acid lysine.
 - (ii) The fermenter contains 5.5 litres of growth medium.

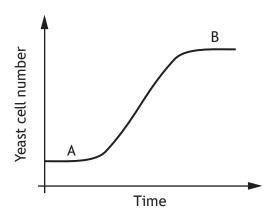
Calculate the mass of lysine which should be added to the medium to give a concentration of $300\,\text{mg/l}$.

Space for calculation

- (iii) The air entering the fermenter passes through a filter to prevent contamination.
 - Explain why it is necessary to prevent contamination of the culture. 1

- 6. (a) (continued)
 - (iv) The optimum pH for yeast growth is 4.5. Suggest how this pH could be maintained in the fermenter.

(b) Some phases of a growth curve of yeast culture are shown.



Complete the table by selecting growth phase A or B. Name the chosen phase and describe an event which occurs during that phase of growth.

2

Letter	Phase of growth	Description

(c) Describe a safety mechanism used to prevent the survival of genetically modified microorganisms in the external environment.

1

Sea bass are saltwater fish that can regulate their internal salt concentration. They have specialised cells in their gills with protein pumps in the membrane. These pumps actively transport excess salt from their bodies. (a) The specialised cells have many mitochondria. 2 Explain why this is necessary. (b) Many animal species regulate their body temperature. Explain the importance of regulating body temperature. 1 (c) Compare regulators and conformers in terms of their ecological niches. 1

[Turn over for next question

DO NOT WRITE ON THIS PAGE



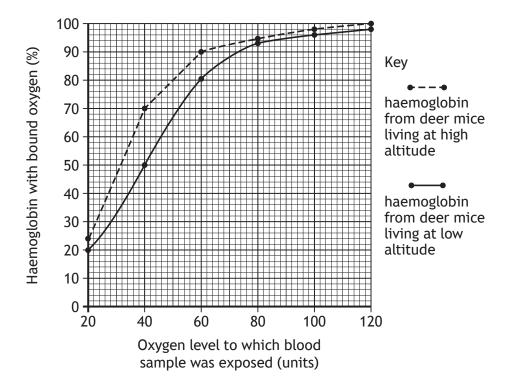
Page 17

8. Deer mice (*Peromyscus maniculatus*) are small mammals living in a variety of habitats ranging from low to high altitude.

An investigation was carried out to compare the haemoglobin from two populations of deer mice living at low and high altitudes.

Blood samples were taken from both populations and exposed to different levels of oxygen. The percentage of haemoglobin in the blood samples which had oxygen bound to it was measured.

The results are shown in the graph.



(a) (i) State **one** variable that should be controlled when exposing the blood samples to oxygen in order for a valid conclusion to be drawn.



Page 18

MARKS	DO NOT
	THIS
	MARGIN

	(continued)
	(ii) State the oxygen level at which there is the greatest difference in the percentage of haemoglobin bound to oxygen between the two groups.
its	units
	(iii) Use information from the graph to explain how the deer mice from the population living at high altitude are adapted to a low oxygen niche.
	Suggest one physiological adaptation, other than differences in haemoglobin, that deer mice from high altitudes could have to increase the efficiency of oxygen delivery to cells.
	that deer mice from high altitudes could have to increase the efficiency of
of	that deer mice from high altitudes could have to increase the efficiency of oxygen delivery to cells.
of	that deer mice from high altitudes could have to increase the efficiency of oxygen delivery to cells. Describe the structure of a deer mouse heart and explain how this allows

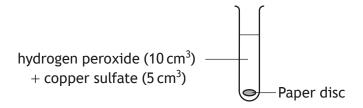


Page 19

9. Catalase is an enzyme which breaks down hydrogen peroxide into oxygen and water. Paper discs soaked in catalase sink when placed into hydrogen peroxide solution. The discs rise to the surface when oxygen is produced. The time taken for the discs to rise can be used to measure catalase activity.

An experiment was set up to investigate the effect of copper sulfate concentration on catalase activity.

Six tubes were set up, each containing 10 cm³ of hydrogen peroxide and 5 cm³ of a different concentration of copper sulfate. One paper disc was then placed into each test tube as shown in the diagram. The time taken for each paper disc to rise to the surface was recorded.



The results are shown in the table.

(a)

Concentration of copper sulfate solution (mol l ⁻¹)	Time taken for paper disc to rise (seconds)
0.2	8
0.3	12
0.4	15
0.6	18
0.8	19
1.0	20

- (i) Name the independent variable in this experiment. (ii) Describe a suitable control for this experiment. 1
 - (iii) Suggest how the temperature of the tubes could be kept constant. 1

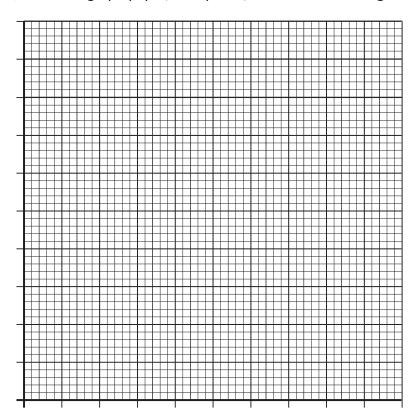
(iv) Give a feature of the experiment which may make the results unreliable.

1

(b) (i) Draw a line graph using the results in the table.

(Additional graph paper, if required, will be found on *Page 32*.)

2



(ii) Calculate the percentage increase in the time taken for the paper disc to rise when the copper sulfate concentration increased from $0.2 \,\text{mol}\,l^{-1}$ to $1.0 \,\text{mol}\,l^{-1}$.

1

Space for calculation

(c) Draw a conclusion from the results of this experiment.

1

MARKS DO NOT WRITE IN THIS MARGIN

10. Answer either A or B in the space below.

A Write notes on primate behaviour.

4

OR

B Write notes on invasive species.

4

Page 22

				MARKS	DO NOT WRITE IN THIS
11.			notosynthesis light energy is absorbed by photosynthetic pigments in oplasts.	I	MARGIN
	(a)	(i)	State one fate of the light which is not absorbed by the photosynthetic pigments.	1	
		(ii)	Describe the effect of absorbed light energy on the pigment molecules.	: 1	
		(iii)	Plants contain several pigments including chlorophyll a, chlorophyll b and carotenoids. Explain the advantage to a plant of having more than one type of photosynthetic pigment.		
	(b)	(b) Following photolysis, hydrogen is transferred to the coenzyme NA State the source of this hydrogen.		. 1	
	(c)	Desc	ribe the role of the NADPH in the Calvin cycle (carbon fixation).	1	

Page 23

- Potato plants are attacked by leaf eating caterpillars. Bacillus thuringiensis is a bacterium which can be used to control these pests. The bacteria produce a protein (Bt toxin) which kills these caterpillars.
 - (a) (i) Explain how an attack by leaf eating caterpillars causes a reduction in crop yield.

(ii) State an advantage of using this type of biological control rather than using chemicals.

1

1

(b) Bt toxin does not kill all caterpillars.

A study was carried out to investigate the effectiveness of the Bt toxin compared with a modified Bt toxin by exposing different groups of caterpillars to them.

The results are shown in the table.

Toxin tested	Number of caterpillars tested	Number of caterpillars surviving	Caterpillars killed (%)
Bt toxin alone	240	204	
Modified Bt toxin alone	300	105	65
Bt toxin and modified Bt toxin used together	210	42	80

(i) Complete the table to show the percentage of caterpillars killed by the Bt toxin alone.

Space for calculation

MARKS	DO NOT		
	THIS		
	MARGIN		

1

4	2	(h)	(continued)
1	2.	(D) ((continued)

oxin work by different mechanisms.
to justify this statement.

[Turn over

1

13. Gluten is a protein found in crops that can cause human health problems. Scientists are breeding barley cultivars to produce ultra low gluten levels.

A commercially produced barley (Sloop) and a low gluten cultivar (LG) were crossed to produce two different cultivars with ultra low gluten levels (ULG 1 and ULG 2).

The gluten content of each cultivar is shown in the table.

Barley cultivar	Gluten content (mg/g)
Sloop	57.0
LG	5.1
ULG 1	1.7
ULG 2	0.004

(a) Calculate how many times greater the gluten content of Sloop is compared to that of ULG 2.

Space for calculation

_____times greater

(b) The allele for ultra low gluten is recessive. To investigate if the cultivar LG was heterozygous for gluten, it was crossed with the cultivar ULG1 which was homozygous for this recessive allele.



(i) Name this type of cross.

(ii) Describe the expected phenotypes of the offspring if LG was heterozygous.

1

1

13. (continued)

(c)	Barley is a naturally inbreeding plant.
	Explain why inbreeding depression would be unlikely to be a problem when a barley cultivar self-pollinates for many generations.

1

(d) Barley grains contain the enzyme amylase which breaks down starch in the grain to sugar used in brewing beer.

Average grain mass, starch content and amylase activity for three barley cultivars are shown in the table.

Barley cultivar	Average mass of a single grain (mg)	Starch content of grains (%)	Amylase activity (units/mg)
Sloop	53.6	70	0.6
ULG1	33.5	65	1.0
ULG2	39-2	64	1.4

(i) As well as total mass of all the grains, state the information required in order to calculate the average mass of a single grain.

1

(ii) Select a cultivar from the table that would be best to use in beer production and justify your selection.

1

Justification _____

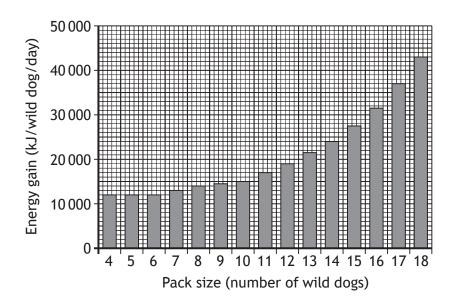
[Turn over



Page 27

14. African wild dogs are carnivores which live in packs and use cooperative hunting. Each wild dog requires an average of 30 000 kJ of energy per day for the pack to survive.

The bar chart shows the relationship between pack size and energy gain per wild dog per day.



(a) Using information from the bar chart, state the minimum pack size

	(i)	at which	cooperative	hunting	becomes	an	advantage
--	-----	----------	-------------	---------	---------	----	-----------

1

	wild	dogs
	, , , , , , ,	

1

(ii) for survival of the pac	(ii)	for	survival	of the	pack.
------------------------------	------	-----	----------	--------	-------

•

_	w	ild	dogs
			3 -

(b) Suggest why wild dogs in larger packs gain more energy per individual from hunting even though there are more animals to be fed.

1

(c) Most of the wild dogs in a pack are related. Usually only one dominant female has offspring which other members of the pack will feed.

Explain why pack members feed offspring which are not their own.

1



15. Answer **either A or B** in the space below and on *Pages 30* and *31*.

A Write notes on the citric acid cycle of cell respiration.

7

OR

B Write notes on how animals survive and avoid adverse conditions.

7

SPACE FOR ANSWERS



Page 30

SPACE FOR ANSWERS

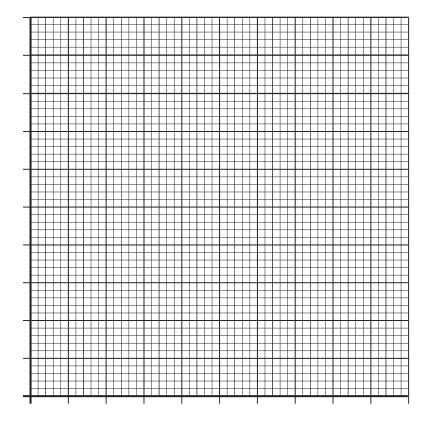
[END OF QUESTION PAPER]



Page 31

ADDITIONAL SPACE FOR ANSWERS AND ROUGH WORK

ADDITIONAL GRAPH PAPER FOR QUESTION 9 (b) (i)



Page 32

ADDITIONAL SPACE FOR ANSWERS AND ROUGH WORK



Page 33

ADDITIONAL SPACE FOR ANSWERS AND ROUGH WORK



Page 34

[BLANK PAGE]

DO NOT WRITE ON THIS PAGE



Page 35

[BLANK PAGE]

DO NOT WRITE ON THIS PAGE



Page 36